

The Queen's Club

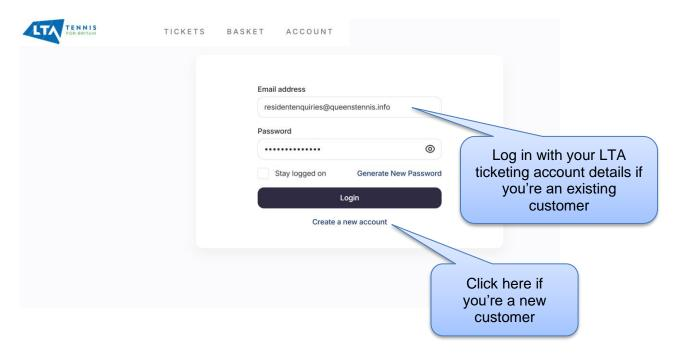
## **TICKETING GUIDE FOR QC RESIDENTS**

Following are the instructions for the eligible Queens Club residents to access tickets for the WTA 500 tournament of the HSBC Championships during their priority ticketing window, which takes place between 10:00am Tuesday 11<sup>th</sup> February – 23:59pm Monday 17<sup>th</sup> February 2025.

1. Go to <a href="https://tickets.lta.org.uk">https://tickets.lta.org.uk</a> and click on ACCOUNT.

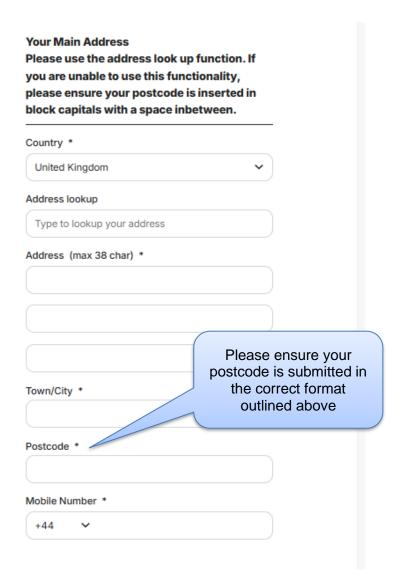


2. Log in to your LTA ticketing account or click CREATE NEW ACCOUNT if you're a new customer.



3. New customers please fill in all the relevant account details requested. Existing customers, please jump to step 4.

Please Note: The address submitted needs within the eligible Queens Club resident's area to access the priority window. When submitting your postcode, it must be submitted in CAPITAL LETTERS and with a space between the area and district code (e.g W14 9EQ).

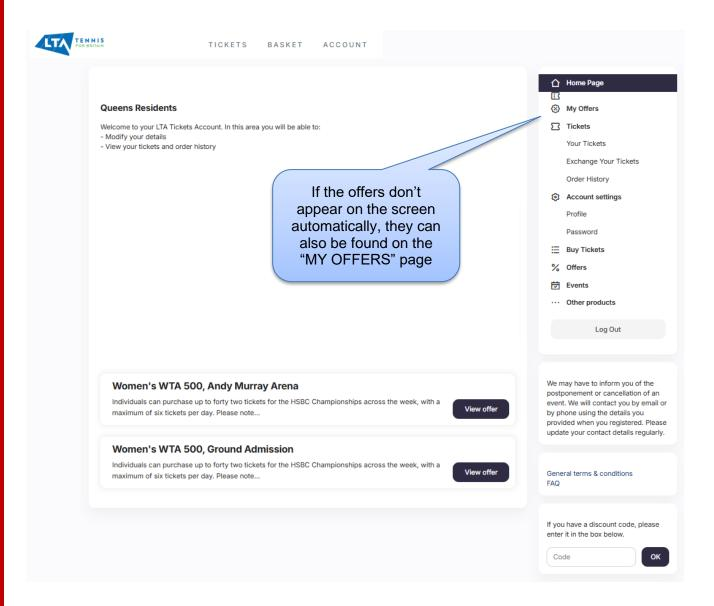


4. You should now be able to see the offers available to you, displaying the ticket type which you can purchase (Centre Court & Grounds Admission).

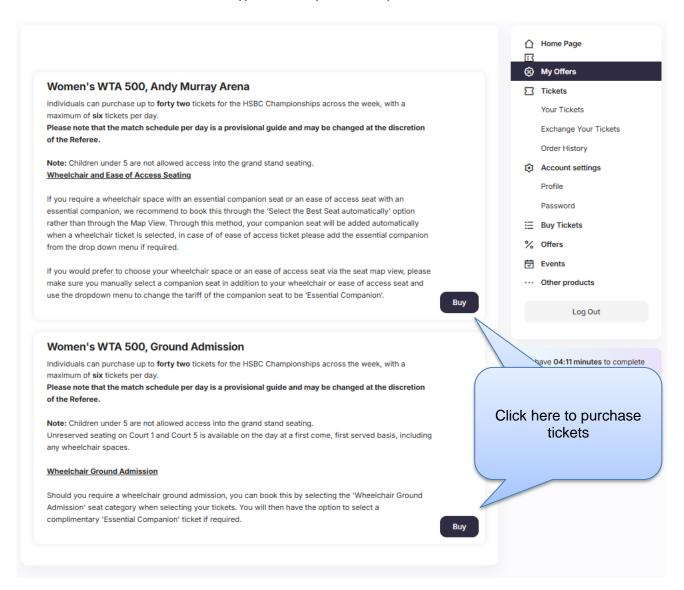
## "Why can't I see my offers?"

- a. If you have just created an account your offers can take up to 5 minutes to appear so, please refresh your page after 5 minutes.
- b. If you are an existing customer and you cannot see the offer, then please check your postcode has been submitted in the correct format as per step 3. This can be done through your account settings, please then wait up to 5 minutes for the system to refresh.

If these still don't work, then please contact our designated support centre here.

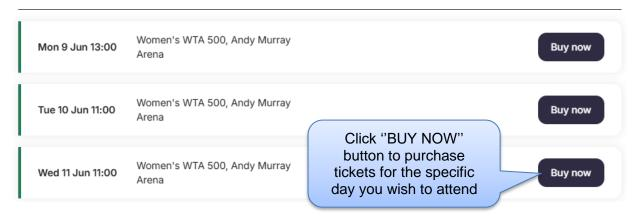


5. Select the **BUY** button for the type of ticket you wish to purchase.



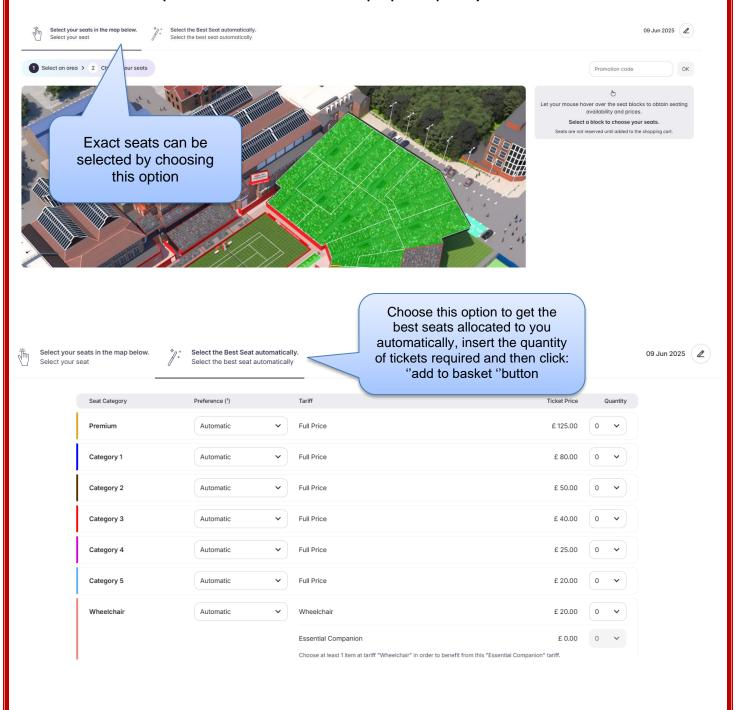
6. Once an event is selected, you will need to select the day you wish to purchase tickets for:

## June 2025

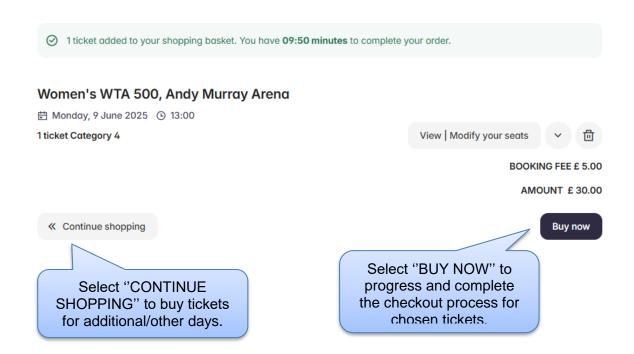


7. After the date has been selected, you will be able to choose your seats by hovering over the seating map or by clicking on "Select the Best Seat automatically" option as shown below:

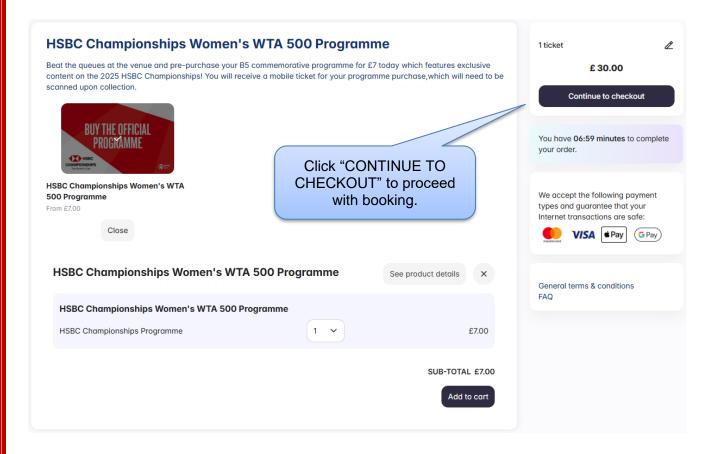
Please Note: You can purchase a maximum of 6 tickets per person per day.



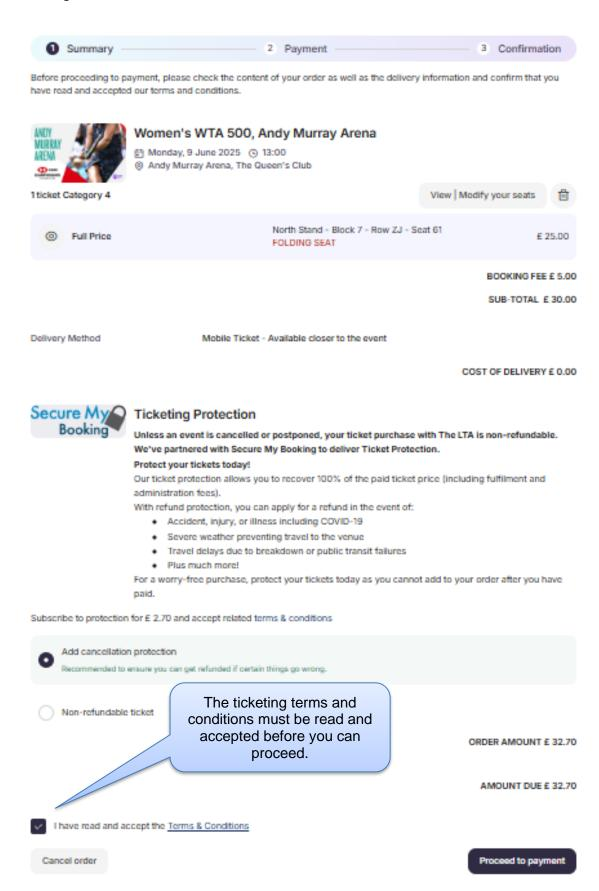
8. Once you have selected your tickets for a specific day, you will then be able to check out or continue shopping for more tickets for another day.



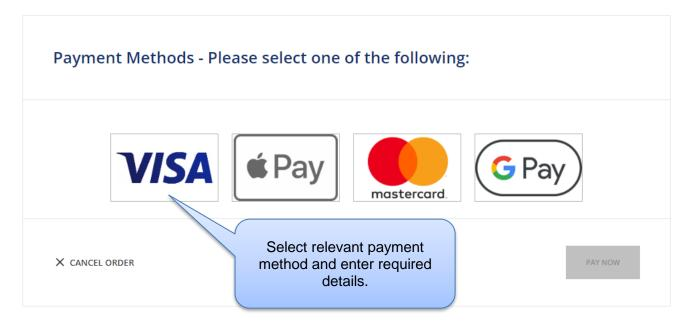
9. After clicking **BUY NOW**, the following screen will appear. Either add a programme to your basket or select the **CONTINUE TO CHECKOUT** button.



10. On the summary page, please review your order, add ticket protection if desired, and accept the ticketing terms and conditions.



11. After clicking on **PROCESS TO PAYMENT** button, you will be navigated to the payment method selection screen which you can pay for the tickets through VISA/Mastercard debit/credit card:



12. After choosing the relevant payment method and clicking on **PAY NOW** option, the ticket purchase process is complete upon successful transaction.

If you have any challenges with accessing the priority ticketing offer, then please contact our customer support team <u>HERE</u>.